2503



For maximal recovery of contents please quick spin vial before opening

Human CD134(OX40)-muIg Fusion Protein*

CATALOG#: 513-020 QUANTITY: 25 μg

CONCENTRATION: 0.5 mg/ml

Molecular Structure: A soluble molecule consisting of the extracellular (177 aa) domain of human CD134 fused to the

murine IgG2a hinge + Fc (233 aa). Predicted monomeric non glycosylated weight is 45.6 kd.

Fusion construct is dimeric and runs at about 105 kd in non reduced SDS-PAGE.

Transfectant Cell Line: CHO

INFORMATION: Human CD134 (OX40) (ACT35) is an activation-associated antigen which is predominantly expressed on activated CD4 positive cells. CD134 antigen is a member of the tumor necrosis factor (TNF) receptor family of molecules and may be involved with regulating T cell-dependent B cell proliferation and differentiation (2). The CD134 costimulatory pathway seems to be more effective for costimulation of CD4+ helper T cells than for CD8+ effector T cells (5). Blockade of this interaction in mouse abrogated immunological effects in several models of immflamation and rejection (6,7,8,9). CD134-mulg fusion protein binds to CD134L on Human Umbilical Cord Endothelial Cells (HUVEC).

REFERENCES: 1) U. Latza, et al. (1994) Eur J Immunol 24: 677-683. 2) E. Stuber, et al. (1995) Immunity 2: 507-521.

3) Leukocyte Typing IV (W. Knapp, et al, eds.) Oxford University Press, Oxford, (1989) p. 464-465. 4) Leukocyte Typing V (S.F. Schlossman, et al, eds.) Oxford University Press, Oxford, (1995) p. 1157-1160. 5) V.Y. Taraban, et al, (2002) Eur J. Immunol. 32: 3617-3627. 6) V. Malmstrom, et al, (2001) J Immunol 166: 6972. 7) C. Nohara, et al, (2001) J Immunol 166: 2108-2115. 8) X. Yuan, et al, (2003) J Immunol 170: 2949-2955. 9) L. Tian, et al, (2002) Transplantation 74(1): 133-138.

STORAGE CONDITIONS: *Store at 2 - 5^oC*. Freeze/Thawing is not recommended.

PRODUCT STABILITY: Product should retain activity for at least 12 months after shipping date when stored as recommended. Ship Date:

BUFFER: 50 mM Sodium Phosphate pH 7.6, 100mM NaCl, 0.5 mg/ml Gentamicin Sulfate (as a preservative).

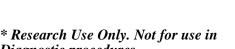
PRODUCTION: Fusion protein from (low FBS containing) tissue culture supernatant of transfectants was purified using size exclusion chromatography.

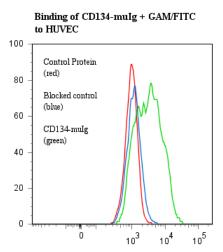
PERFORMANCE:

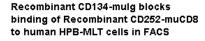
Diagnostic procedures.

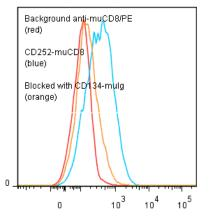
Indirect binding: CD134-muIg fusion protein at 5 μ g/ml bound to cell surface CD252 on HUVEC detected with GAM/FITC (cat# 232-040). Cells stained positive with a mean shift of **0.62** log10 fluorescent units.

Blocking counter ligand: Pre incubation of recombinant soluble CD252(OX40L)-muCD8 (cat# 512-020) with a 10-fold excess of CD134-muIg blocked binding to human HPB-MLT cells decreated by anti-murine CD8/PE (catalog #260-050).









Ancell Corporation P.O. Box 87 Bayport, MN 55003-0087 USA Phone: Toll free 800-374-9523 or 651-439-0835 Fax: 651-439-1940